

CheckStar

In line rotary transducer



Key Features

- ✓ In line transducer with optional angle measurement
- ✓ Accuracy +/- 0.25% of full scale
- ✓ Low inertia benefits accurate dynamic measurement
- ✓ Angle measurement option with no size increase (0.5° resolution)
- ✓ Patented design ensures no brush bounce even when used with impulse tools
- ✓ Low friction eliminates wear and supports accuracy
- Suitable for use with all continuous drive tools, impulse tools and torque wrenches
- ✓ High signal to noise ratio
- Automatic transducer recognition with Crane readout devises
- ✓ Square and hex drives available
- Industry Standard (IS) versions available (2mV/V; 1.475mV/V)
- Compact design

Product Overview

Crane's CheckStar sets the standard for dynamic torque and angle measurement of all continuous drive and impulse tools, with proven reliable performance in thousands of applications worldwide.

CheckStar transducers fit in-line between the assembly tool and the fastener, measuring the actual torques applied and angular rotation of the fastener, under production conditions.

Whatever the vibration and shock loads experienced, CheckStar's patented contact system ensures a connection is always maintained between the readout and the strain gauges. Inferior systems suffer from "brush bounce" that leads to unreliable torque readings.

The low inertia design of CheckStar ensures accurate and repeatable measurement of high speed transients, such as the point of shut-off on continuous drive tools and the pulsing of impulse tools.

CheckStar forms an essential part of the Crane UTA torque system. On board intelligence means the UTA CheckStar is automatically recognised by the Crane readout device, eliminating set-up errors and enabling logging of serial number against measurements for complete traceability. An Industry Standard (IS) version is also available where a user needs the advanced features of the CheckStar but already has a readout device from another manufacturer. Both versions can be specified to include an angle encoder with 0.5° resolution.



CheckStar In line rotary transducer

CheckStar Technical Specification

Special features Patented mechanism for reliable measurement of impulse tools

Tool compatibility All torque tools, including impulse tools (not impact tools)

Joint kit recommended for off-line measurement of continuous drive and impulse tools to represent

joint conditions

Physical measurements Bi-directional torque (clockwise calibration unless otherwise specified)

Optional bi-directional angle encoder (also enables RPM measurement on suitable indicator)

Plug & Play transducer UTA system indicators read the following information from the UTA chip incorporated in the transducer

device

Torque range, angle encoder data, serial number, calibration due date

Calibration Issued with calibration certificate traceable to National and International Standards

Standard Crane calibration: 10 points; single direction (clockwise unless otherwise requested);

10% to 100% of nominal torque

Bi-direction Crane calibration: (optional) 10 points; each direction; from 10% to 100% of

nominal torque

UKAS calibration: (optional) calibration to BS 7882 Recalibration is recommended every 12 months

Transducer types UTA: incorporate data chip enabling automatic transducer recognition with compatible Crane indicators

IS: 'Industry Standard' version; Bridge resistance: 350 Ohms

Construction Patented slip ring mechanism eliminating signal losses due to brush bounce and enabling low

running friction in either direction (<0.1% rated torque or 0.1Nm, whichever is greater); design is durability tested to >100 million revolutions with no measurable degradation of electrical

performance or wear Aluminium housing Stainless steel shaft

Overload capacity: 125% rated torque

Square drives to ANSI B107-4 – 1982; BS4006 – 1992; DIN 3121 – 1987 Male square drive fitted with detent pin that may be removed if required

Female square drive supplied with retaining pin that may be removed if required

Female hex drive fitted with ball and spring retainer

Connections UTA version: 1m integral curly cable with strain relief; 25-pin 'D' port (male) for connection to UTA Crane

system readouts

IS version: output connector to MIL-C 26482 / BS 9522 FOO 17

Torque only: shell size 8-4P

Torque and angle: Shell size 12-10P

Zero stability $< \pm 0.1\%$ FSD/°C Static accuracy $\pm 0.25\%$ FSD

Operating environment Temperature: $5-40^{\circ}\text{C}$ (-10 -60°C with reduced specification)

Humidity: 10 - 75% non-condensing

Ingress protection rating: IP40

Warranty 12 months parts and labour against faulty workmanship or materials

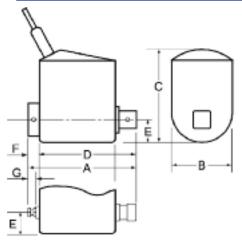
Patents applicable Slip-ring design protected by international patents



CheckStar

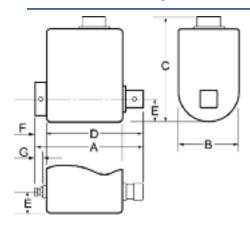
In line rotary transducer

Dimensions and Weights – UTA CheckStar



Dimensions in mm								
Drive	Α	В	С	D	E	F	G	Weight (Kg)
1/4" Hex	116	30	56	56	13	39	25.5	0.49
1/4" Sq.	71.5	30	56	56	13	6	-	0.50
3/8" Sq.	77	30	59.5	56	15	8	-	0.55
1/2" Sq.	87	42	70	58	21	12	-	0.73
3/4" Sq.	106	52	81	60	26	21	-	1.05
1" Sq.	125	63	91.5	64.5	31.5	29	-	1.80
1 1/2" Sq.	181	102	136	86.5	51	50	-	6.00

Dimensions and Weights – IS CheckStar



Dimensions in mm								
Drive	Α	В	С	D	Е	F	G	Weight (Kg)
1/4" Hex	116	30	68	56	13	39	25.5	0.21
1/4" Sq.	71.5	30	71.5	56	13	6	-	0.20
3/8" Sq.	77	30	74	56	15	8	-	0.24
1/2" Sq.	87	42	82.5	58	21	12	-	0.43
3/4" Sq.	106	52	93.5	60	26	21	-	0.76
1" Sq.	125	63	104	64.5	31.5	29	-	1.50
1 1/2" Sq.	181	102	149	86.5	51	50	-	5.7

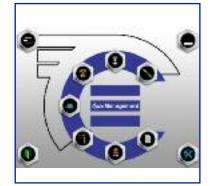
Ordering Information

Crane CheckStar transducers are available in the following versions and sizes:

		Version								
		UTA with hex drive	UTA with square drive and spring pin	IS with hex drive	IS with square drive and spring pin					
Nm	1	✓		✓						
	2	✓		✓						
	5	✓	✓	>	✓					
	10	✓	✓	✓	✓					
	20	>	/	>	✓					
	25		✓		✓					
	50		~		✓					
	75		>		✓					
	180		/		✓					
	250		~		✓					
	500		>		✓					
	750		V		✓					
	1400		✓		✓					
	3000		✓		✓					
	5000		✓		✓					

(All of the above are available as torque only or torque and angle)





OMS

- Single database to store torque information from all departments
- All data completely traceable and secure



tJRS Opta

- A joint simulator using a threaded fastener and nut
- ✓ Fully automatic quick release of fastener



IQWrench2 Opta

- Point of load insensitive
- Interchangeable head attachments with auto ID and calibration




TorqueStar Opta

- ✓ Torque or force indicator and data collector
- Simple readout to comprehensive audit tool



CheckStar

- In line transducer with optional angle measurement
- Accuracy +/- 0.25% of full scale



Service Centres

- Centres throughout the world
- Fully traceable calibration and repair service

Crane Electronics Ltd

Watling Drive
Sketchley Meadows
Hinckley LE10 3EY
United Kingdom

1 +44 (0)1455 25 14 88

+44 (0)1455 61 47 17

@ sales@crane-electronics.com

mww.crane-electronics.com



The force in torque management



Crane Electronics Inc

1260 11th Street West

Milan

Illinois 61264

USA

1 +1 309-787-1263

+1 309-787-2099

@ salesusa@crane-electronics.com

mww.crane-electronics.com