Maximum power, flexibility and safety.

Air grinders and sanders

1

Models: straight, angle and vertical Air turbine models: straight, angle



Fiam grinders and sanders: versatile, powerful, safe

Every manufacturing company needs to carry out more or less accurate surface finishing operations on its products. Compressed-air-powered grinders and sanders are used for this purpose. Ideal solutions for **grinding, deburring and rubbing, polishing, brushing, sanding** etc.

Fiam offers a range of air tools to meet the widest needs:

- straight grinders: with power from 90 to 500 Watts and speed from 12.000 to 100.000 rpm
- vertical grinders: with power from 2.350 to 2.400 Watts and speed from 6.000 to 8.500 rpm
- angle grinders: with power from 300 to 2.500 Watts and speed from 6.600 to 13.500 rpm
- air turbine straight grinders: with power from 50 Watts and speed from 70.000 rpm
- air turbine angle grinders: with power from 2.200 to 4.500 watts and speed from 6.600 to 12.000 rpm
- **vertical, straight and angle sanders:** with power from 300 to 375 Watts and speed from 1.700 to 13.500 rpm

The wide range of standard models shown on this catalogue only represents part of the solutions Fiam is able to offer. The skills of our expert technical staff combined with highly flexible manufacturing systems enable us to meet every request with **special customised solutions**.



Choosing the right Fiam grinder and sander

The technological parameters with the greatest influence on grinding and sanding operations are the **speed at which the tool** (shank, cup and depressed centre grinding wheels, rotary files, abrasive discs, brushes, etc.) rotates and the **power of the grinder or sander**, which are in their turn related to the **type of material** being worked and the

standard of finish required. The following table indicates the operations to be carried out and the tools used, to determine which is the best grinder or sander for your needs.

When making the choice, it is necessary to consider that the maximum speed of the grinder/sander **must not exceed** the speed shown on the abrasive tool.

Grinding and sanding operations demand special care, making it essential for the operator to read the **user manual** supplied with the tool thoroughly before installing, using, maintaining or repairing it.

In order to guarantee the best possible safety standards, besides from choosing a grinder or sander which complies with all the safety standards in force, as the case is with Fiam tools, it is also necessary to make sure that all the relevant **personal protective material** is used, such as protective glasses, dust masks, ear protectors, safety shoes and padded gloves etc.

	RECOMMENDED GRINDER AND SANDER						
TOOL	POWER WATT	FREE-TURNING SPEED rpm	STRAIGHT GRINDERS	ANG. GRINDERS/ SANDERS	VERT. GRINDERS/ SANDERS	AIR TURBINE ANG. GRINDERS	
RUSHED SHANK GRINDING WHEELS					-		
	50÷400	13.500÷70.000	•••	••			
DIAMOND WHEELS							
	50÷400	13.500÷70.000	•••	••			
DISC GRINDING WHEELS							
	500÷1.500	6.000÷12.000	•••				
DEPRESSED CENTRE DISCS							
00	300÷2.400	6.000÷13.500		••	•••	•••	
ROTARY FILES							
	50÷400	13.500÷70.000	•••	••			
DEPRESSED CENTRE DISCS	300÷2.400	6.000÷13.500		••	••	•••	
FLEX. AND FLAP ABRASIVE DISCS							
	300÷375	1.700÷13.500		••		••	
RID-TEXTURED ABRASIVE DISCS							
	300÷375	max 4.500		••			
WIRE, AND RADIAL ABRASIVE PAPER FLAP BRUSHES							
	400÷2.300	6.000÷15.000	•••	••	•••		
SISAL BRUSHES							
	300	3.000	•••				
SHEEPSKIN PADS							
	375	1.700÷4.200		••			
	RUSHED SHANK GRINDING WHEELS DIAMOND WHEELS DISC GRINDING WHEELS DISC GRINDING WHEELS DEPRESSED CENTRE DISCS CONTRE DISCS	TOOL POWER RUSHED SHANK GRINDING WHEELS 50÷400 DIAMOND WHEELS 50÷400 DIAMOND WHEELS 50÷400 DISC GRINDING WHEELS 500÷1.500 DEPRESSED CENTRE DISCS 300÷2.400 ROTARY FILES 50÷400 DEPRESSED CENTRE DISCS 300÷2.400 DEPRESSED CENTRE DISCS 300÷2.400 ROTARY FILES 50÷400 DEPRESSED CENTRE DISCS 300÷375 RID-TEXTURED ABBRASIVE DISCS 300÷375 RID-TEXTURED ABRASIVE DISCS 300÷375 SISAL BRUSHES 300 SISAL BRUSHES 300 SHEEPSKIN PADS 300	TOOLPOWER WATTREE-TURNING SPEED rpmRUSHED SHANK GRINDING WHEELS50÷40013.500÷70.000DIAMOND WHEELS50÷40013.500÷70.000DISC GRINDING WHEELS500÷1.5006.000÷12.000DEPRESSED CENTRE DISCS300÷2.4006.000÷13.500ROTARY FILES50÷40013.500÷70.000DEPRESSED CENTRE DISCS300÷2.4006.000÷13.500ROTARY FILES50÷40013.500÷70.000DEPRESSED CENTRE DISCS300÷2.4006.000÷13.500ROTARY FILES50÷40013.500÷70.000DEPRESSED CENTRE DISCS300÷3751.700÷13.500RID-TEXTURED ABRASIVE DISCS300÷375max 4.500WIRE, AND FLAP ABRASIVE DISCS300÷375max 4.500SISAL BRUSHES3003.000SISAL BRUSHES3003.000SHEEPSKIN PADS3003.000	TOOLPOWER WATTPREE-TURNING SPEED pmSTRAIGHT GRINDERSRUSHED SHANK GRINDING WHEELS50÷40013.500÷70.000••••DIAMOND WHEELS50÷40013.500÷70.000••••DISC GRINDING WHEELS500÷1.5006.000÷12.000••••DISC GRINDING WHEELS500÷1.5006.000÷13.500••••DISC GRINDING WHEELS500÷4.0013.500÷70.000••••DISC GRINDING WHEELS500÷1.5006.000÷13.500••••DISC GRINDING WHEELS50÷4.0013.500÷70.000••••DEPRESSED CENTRE DISCS300÷2.4006.000÷13.500••••DEPRESSED CENTRE DISCS300÷3.751.700÷13.500••••DEPRESSED CENTRE DISCS300÷3.75nmax 4.500••••WIE, AND FLAP ABRASIVE DISCS300÷3.75max 4.500••••SISAL BRUSHES400÷2.3006.000÷15.000••••SISAL BRUSHES3003.000••••SISAL BRUSHES3003.000••••	TOOL POWER WATT FEE: TURNING SPRED rpm STRAIGENT GRINDERS' GRINDERS' GRINDERS' GRINDERS' ADDERS' DIAMOND WHEELS MG. GRINDERS' SADDERS' ADDERS' DIAMOND WHEELS DIAMOND WHEELS 50:400 13:500:70.000 •••• DISC GRINDING WHEELS 50:400 13:500:70.000 •••• DISC GRINDING WHEELS 50:400 13:500:70.000 •••• DISC GRINDING WHEELS 50:400 6.000:13:500 ••• DEPRESSED CENTRE DISCS 300:2.400 6.000:13:500 ••• DEPRESSED CENTRE DISCS 300:375 1.700:13:500 ••• DEPRESSED CENTRE DISCS 300:375 1.700:13:500 ••• FIEX. AND FLAP ABRASIVE DISCS 300:375 max 4.500 ••• SISAL BRUSHES 300 3.000 ••• ••• SISAL BRUSHES 300 3.000 ••• •••	TOOL POWERT FREE-TURNING SPEED pm STRAIGHT GRNDERS SPEED pm MS. GRNDERS SNOEPS SNOEPS VERT GRNDERS SNOEPS RUSHED SHANK GRINDING WHEELS 50÷400 13.500÷70.000 ••• • DIAMOND WHEELS 50÷400 13.500÷70.000 ••• • DISC GRINDING WHEELS 50÷400 13.500÷70.000 ••• • DISC GRINDING WHEELS 500÷1.500 6.000÷12.000 ••• • DEPRESSED CENTRE DISCS 300÷2.400 6.000÷13.500 ••• • DEPRESSED CENTRE DISCS 300÷2.400 6.000÷13.500 ••• • DEPRESSED CENTRE DISCS 300÷2.400 6.000÷13.500 ••• • DEPRESSED CENTRE DISCS 300÷375 1.700÷13.500 ••• • RID-TEXTURED ABRASIVE DISCS 300÷375 max 4.500 ••• • WIEL AND FLAP ABRASIVE RIFER RAPERISES 400+2.300 6.000÷15.000 ••• • SISAL BRUSHES 300 3.000 ••• • • • SISAL BRUSHES 300 3.000	

Strongly recommended

Recommended

Be demanding

Don't be satisfied with the maximum

Reliability

Productivity

Long lifetime of the components thanks to careful design and quality of the production process which results in less maintenance and repair costs

The internal gears guarantee **constant performances** and **long lifetime of the tool**

The air motors employed ensure long lifetime, high power and maximum output

Tools are varnished with high quality materials that guarantee **thermal insulation and greater resistance to wear**

The maximum speed of the grinder or sander is related to the **recommended speed of the abrasive tool being used**. It is compulsory for the manufacturer of the tool to specify this speed, which must under all circumstances be respected to safeguard the safety of the operator and ensure the best possible results

AIR TURBINE GRINDERS

These grinders allow to work in very difficult conditions in 24/7 operations: practically **they never stop**

Grinder model 11SM10D is very powerful and **extremely sturdy** thanks to the inner kinematic gears (double bearing on the output which supports the wheel shaft) which guarantee reliability over time

250SM230A

Great use effectiveness thanks to innovative design systems

Extremely versatile; they can be used:

- STRAIGHT AIR GRINDERS: with shank and disc grinding wheels, rotary files, diamond wheels, wire and radial brushes for grinding, deburring, rubbing down, grooving, removing, sanding etc.
- ANGLE AIR GRINDERS: for deburring, finishing, cutting, grinding operations etc.
- VERTICAL AIR GRINDERS: for cutting, grinding, cleaning and roughing operations etc.

AIR TURBINE GRINDERS

- Extremely powerful, they are used for removing, scrubbing and leveling of cast-iron-parts, steel parts, welding seams, non-ferrous metals of all types, etc.
- Thanks to their extraordinary power, they reduce considerably the working times, guaranteeing an extended longevity
- Great production efficiency: material processing, also in very difficult conditions, is faster than with traditional grinders

 ANGLE, VERTICAL, STRAIGHT AIR SANDERS: for honing and clearing operations using flexible abrasive discs, adhesive abrasive paper, wire brushes etc. These tools are used for sanding bodywork, mechanical constructions, fibreglass, marble and wood, as well as for cleaning rust off painted surfaces. The sanders for wet work are used on large bodywork surfaces

The angle grinders (100SM125A, 250SM180A, 250SM230A models) and vertical grinders are equipped with a **speed governor** to obtain a constant work speed even during heavy work. In fact, this device prevents the grinder from exceeding the maximum possible speed

All air angle and vertical grinders (except for SMLES..., SMS..., SMY... models) have a practical "**disc locking**" device which guarantees extreme safety and eases disc replacement

SMS30DCZ

100SM125A

Perfection is in your hands

Ergonomics

Optimization of the tool performances in regard to ergonomics and operator safety

The grip design and use of special light alloys make these tools **lighter and more handy**

The models with discs diam. of 180 and 230 mm are equipped with **disc holding device with balancing system that reduces the vibrations**

Compact dimensions: they are recommended for working in areas of limited space or difficult access

They have an **auxiliary grip** which permits a reduction of the reaction on the operator's hand making heavy works easier: the angle models have a side auxiliary grip; instead vertical models feature twin grips

They guarantee maximum handiness, thanks to the **good power/weight ratio**, reducing operator's fatigue

They are equipped with a particular **safety lever** as standard, to avoid the possibility of accidental start (except for straight models with starting with sliding or rotary valve). Therefore, they feature a safe starting system in compliance with the standards currently in force

SMT10D/CC and 11SM10D models feature a **starting nut** which enables the speed of the tool to be gradually increased until reaching its maximum

Effective extraction devices are available both for straight and angle grinders for removing the dust generated during work. These systems significantly reduce smoke and dust levels, considerably improving work conditions

Model 100SM125A and air turbine models are supplied with an **exhaust air conveyor** for greater operator's comfort These tools are equipped with **silencing system** to reduce the noise level caused by the exhaust air

Where necessary, grinders and sanders are supplied as standard with wheel guards complying

AIR TURBINE GRINDERS

For air turbine models, the auxiliary grip can be positioned on either side of the tool and it is made of antivibration materials

All angle models are equipped with disk protective carter adjustable with 180° rotation

Irrespective of their great power, they are extremely lighter than traditional models

Naturally innovative

Ecology

Innovative systems designed paying even more attention with respect to environment and of its safeguard

The design of the inner kinematic motions optimizes the output of the available power, which is being transmitted with **minimum dispersions**

The grinders supplied with **speed governor** ensure reduced air consumptions; thanks to this, they maintain a constant work speed even during heavy work

All the components are easy to dispose of because they are built using **recyclable materials**; therefore they don't represent a pollution risk or a danger for personal safety


All Fiam products are supplied with **eco-friendly packaging**

AIR TURBINE GRINDERS

They work without lubrication, only with dry air: an advantage which results in healthier environments without emissions of nebulized oil and cleaner components, without oil residue (a benefit, for example, in case of successive painting phases)



Straight air grinders



l'Ine o' Bilider		Power	lalle speed	Max Epacity coller onuck	Equipoed with	Max officers of the second sec	Starting System	Airestaust	Weight	Dimensions (mm)	Air consumption
Model	Code	Watt	rpm	mm	Ømm	Ø/mm	Туре	Туре	Kg	ØxL	l/s
11SM10D	149561006	110	55.000	3	3	10		Rear	0,125	19,5x120	2,5
9SM03DT	149561016	90	100.000	3,175	3	4÷6	-	Rear	0,30	30x160	3,3
SMZ15D	142313001	130	22.000	5	3	15		Rear	0,37	32x155	6
SMS30DC	144613001	300	24.000	7	6	30		Front	0,62	40×190	9
SMS30DCZ	144613002	300	22.000	7	6	30		Rear	0,62	40×190	9
SMS30DZ	144613003	300	22.000	7	6	30		Rear	0,83	40x245	9
SMY50DC2	146313006	400	15.000	10	6	50		Rear	1,06	48x235	10
SMY50D2	146313007	400	15.000	10	6	50		Rear	1,30	48x330	10

Legend

Starting system with lever with safety device

Starting with rotary valve

The figures shown are measured at a pressure of 6,3 bar (ISO 2787, the recommended operating pressure).
The code number must be used when ordering.

Models on catalogue are supplied without accessories. Photos are purely indicative.

*Max disc dimensions recommended for grinding operations with radial disc (Ø disc x thickness x Ø drive).

Standard equipment (supplied with the tool)	Accessories available upon request
 Mod. 9SM03DT: supplied with 2 mt. rubber supply hose and exhaust air conveyor Mod. 11SM10D: supplied with 2 mt. flexible feeding hose and air exhaust conveyor All the models reported in the table are supplied with spanners to lock the collet 	 Collets for 11SM10D, SMZ15D, SMS30 and SMY50: see page 14 To drive away and convey the exhaust air, are available special exhaust air hose conveyors: see page 16 Other accessories for compressed air system:
 Eco-frinedly packaging 	see page 15

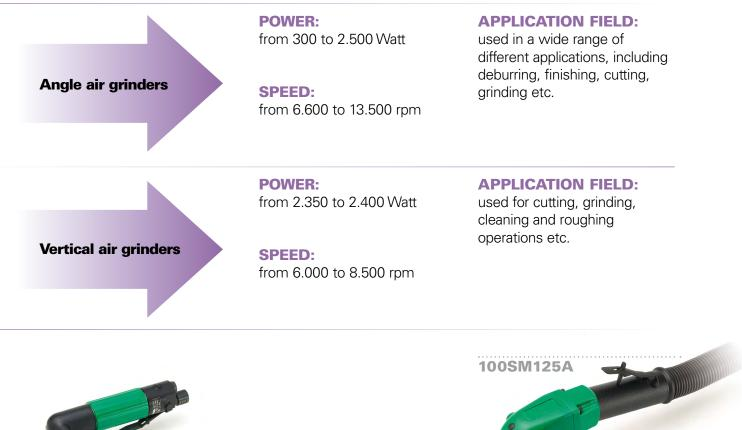
Other technical features

Use and maintenance manual

/	/	/	/ Supply hoses / recommended*
Models	Air inlet	Recommended hose bore	Rubber
11SM10D	1/4″ gas F	Ø mm 6,3 x 12,7	693511021
9SM03DT	1/4″ gas F	Ø mm 5	693511021
SMZ15D	1/8″ gas F	Ø mm 4,8 x 9,4	693511020
SMS30DC, SMS30DCZ SMS30DZ, SMY50DC2, SMY50D2	1/4″ gas F	Ø mm 9,5 x 15,9	693511022

* For features of hoses see p. 15

Angle and vertical air grinders





Inco of oninger			Comer	lale speed	Discretesson dimensions	Starting System	Weight	Dimensions linn	Air consumption
Model	Code		Watt	rpm	Ø/mm	Туре	Kg	ØxLxH	l/s
SMLES135	144693001	0	300	13.500	30	477	0,86	40x185x71	9
SMS100A	144691001	0	300	13.500	100x5x16 *	4	1,00	40x190x77	9
SMY115A	146395012	0	400	9.000	115x6,5x22 *	4	1,65	47x225x80	10
100SM125A	149561038	00	1000	12.200	125x3-4-6x22	4	2,3	L 254xH 106	11,6÷20
250SM180A	149561039	00	2500	8.400	180x10x22	477	4,4	L 349xH 119	28÷41
250SM230A	149561040	00	2500	6.500	230x10x22	4	4,7	L 347xH 121	32÷45
240SM180V	149561004	00	2400	8.500	180x6-8-10x22	*	5,5	L 335xH 220	18÷37
240SM230V	149561005	00	2350	6.000	230x6-8-10x22	*	5,6	L 335xH 220	11÷33

Legend

The figures shown are measured at a pressure of 6,3 bar (ISO 2787, the recommended operating pressure).
The code number must be used when ordering.

Vertical grinder: starting system with lever with safety device

Angle grinder: starting system with lever with safety device

Models on catalogue are supplied without accessories. Photos are purely indicative.

* Max disc dimensions recommended for grinding operations with depressed centre disc (Ø disc x thickness x Ø drive).

Standard equipment (supplied with the tool)	Accessories available upon request	Models available upon request
 Models with speed governor Models which can be used with depressed centre grinding disc (code FEPA, code 27) SMLES135 model: supplied with Ø 6 mm collet for rotary files and radial abrasive paper flap brushes; spanners to look the collet. This model can use collets of different diameters (see page 14) SMS100A model: supplied with flange to lock disc and wheel guard; spanners to lock the disc SMY115A, 100SM125A, 250SM180A, 250SM230A models: supplied with flange to lock disc and wheel guard; spanners to lock the disc, side auxiliary handle ISO 11148-7) 250SM180A, 250SM230A, 240SM180V, 240SM230V models have a disc holding device with balancing system and a "disc locking" device. 100SM125A model is supplied with an exhaust air conveyor Eco-friendly packaging Use and maintenance manual 	 Collets for SMLES135: see page 14 To drive away and convey the exhaust air, are available special exhaust air hose conveyors: see page 16 Other accessories for compressed air system: see page 15 	• For models designed according to the customer's needs, please contact Fiam Technical Assistance Service.

Other technical features

/	/	/	Supply hoses / recommended*
Models	Air inlet	Recommended hose bore	Rubber
SMS100A, SMLES135, SMY115A	1/4" gas F	Ø mm 9,5 x 15,9	693511022
100SM125A	3/8″ gas F	Ø mm 9,5 x 15,9	693511023
250SM230A, 250SM180A 240SM180V, 240SM230V	1/2″ gas F	Ø mm 12,7 x 19,8	693511024

* For features of hoses see page 15

Air grinders with turbine motor



POWER: from 50 Watt SPEED: from 70.000 rpm

APPLICATION FIELD:

precision mechanics: used in industry and precision mechanics industries, used with diamond wheels, rotary cutter with coupling for grinding, deburring, rubbing down



Air turbine angle grinders

POWER: from 2.200 to 4.500 Watt **SPEED:** from 6.600 to 12.000 rpm

Extremely more powerful than traditional air grinders: the air turbine motor makes these tools very effective especially for operations in difficult conditions

More powerful but lighter: despite they are very powerful, the weight is reduced compared to traditional air grinders



They ensure an extraordinary working continuity in 24/7 operations. The productive efficiency also involves the consumption: as the work is performed faster, the total consumption of energy is significantly lower for each application

APPLICATION FIELD:

for removing, scrubbing and leveling of cast-iron-parts, steel parts, welding seams, non-ferrous metals of all types

Ergonomics and safety guaranteed: in addition to the excellent power to weight ratio, they are

equipped with several accessories that reduce vibrations and fatigue for the operator

- disk balancing system
- auxiliary grip which can be positioned on either side of the tool, made of anti-vibration materials (modd. 450 SMT...)
- disc lock button easing accessory replacement



450SMT180A

line of sinder		Power	lale speed	Max Colocity Coller Onuc	Equipocol mits	Mex dinnension	Starting Statem	Airestauce	Meioh	Dinensions (mm)	Airconsumption
Model	Code	Watt	rpm	mm	mm	Ø/mm	Туре	Туре	Kg	LXH	l/s
SMT10D/CC	140113005	50	70.000	3	3	10	=	Rear	0,31	50x182	2,5
220SMT125A	149561024	2.200	12.000	-	-	125	-	Lateral	2,25	295x98	11,7÷30
450SMT180A	149561034	4.500	8.500	-	-	180	5-	Lateral	4	324x95	20÷60
450SMT230A	149561033	4.500	6.600	-	-	230	5	Lateral	4,3	324x95	20÷60

Legenda simboli

Starting system with lever with safety device

Starting with sliding valve

• The figures shown are measured at a pressure of 6,3 bar (ISO 2787, the recommended operating pressure). • The code number must be used when ordering

Accessories available upon request

(Ø diameter ext. 74 mm)

Kit special oil - ml 17 for head

• Special air filter 20 microns

couplings

• Special ring nut for closing thin flat discs

· Flexible air hose mt. 4 complete with

• Filter Regulator Group with manometer

Models on catalogue are supplied without accessories (except SMT10D/CC - see standard equipment). Photos are purely indicative.

* These tools should be used exclusively with dry air, without lubrication.

Code

664300181

664300181

693511030

693511031

699011015

697071016

697071017

697371025

697181110

For models

450SMT230A

450SMT180A

220SMT125A

220SMT125A

220SMT125A

450SMT180/230A

450SMT180/230A

450SMT180/230A

for all angle models

Standard equipment (supplied with the tool) STRAIGHT GRINDERS

• Mod. SMT10D/CC: supplied with plastic case; 3 mt. rubber supply hose flexible and with a steel core with couplings; 5 abrasive disks of various sizes and dessing stone; 2 spanners to lock the collet

ANGLE GRINDERS

- 450SMT180A/230 models: supplied with M14 threaded output shaft, flange to lock disc, disc locking nut
- 220SMT125A model: supplied with F 11 mm male square drive and disc locking nut with M 11 mm square drive
- · Side handle can be positioned to the right or left of the tool.



- Disc lock button easing accessory replacement • Disk protective carter adjustable with rotation
- 180°
- Eco-frinedly packaging
- Use and maintenance manual

Models available upon request

• For models designed according to the customer's needs, please contact FiamTechnical Consultancy Service. Collets for straight grinders see page 14.

CONFIGURATION FOR RECOMMENDED USE

Filter Regulator Group with manometer
697371025
697181110
697181110

Other technical features

Models	Air inlet	Recommended hose bore	Rubber air hose recommended
SMT10D/CC	1/8″ gas F	Ø 5 mm	693511020
220SMT125A	1/2″ gas F	Ø int. 13 mm - for hoses L 4 mt	693511030
450SMT180A	1/2" gas F	Ø int. 19 mm - for hoses L 4 mt	693511031
450SMT230A	1/2" gas F	Ø int. 19 mm - for hoses L 4 mt	693511031

N.B: For the correct air supply and to allow the machine to express all its power, it is recommended to use air hoses with previously suggested diameter. If it is necessary to further increase the length of the hose, control, with the machine in operation (dynamic operating pressure), that the air supply is always at 6.3 bars.

Vertical straight and angle sanders



Ince of samples		Concer	tale speed	Discretesson dimensions	Starting system	Weight	Unervior (mm)	Air consumation
Model	Code	Watt	rpm	Ø/mm	Туре	Kg	ØxLXH	l/s
SMLES135	144693001	300	13500	60		0,86	39x185x71	9
LES45	144695400 2	300	4500	75		1,00	40x245x44	9
LES34	144695300 2	300	3400	75		1,00	40x245x44	9
LEN42	146095400 3	375	4200	180	47	2,10	51x280x112	10
LEN22	146095200	375	2200	180		2,10	51x280x112	10
LEN17	146095100 3	375	1700	180		2,10	51x280x112	10
LEN17U	146095103 ④	375	1700	200		2,60	51x280x112	10
LES30SP	144631101 5	300	3000	80		0,70	Ø 40 x L 175	9

	Assessment of the later and the second	
Legend Angle sander: lever start with safety device	Accessories available upon request Rubber back-up pads	Rubber pad
Straight sander: lever start with safety device		
 The figures shown are measured at a pressure of 6,3 bar (ISO 2787, the recommended operating pressure). The code number must be used when ordering. 	Coupling Ømm Code For models	Female Ø mm Code For models
Models on catalogue are supplied without accessories. Photos are purely indicative.	Ø 6 mm 60 663061060 SMLES135	M 14 80 663141075 LES
	Rubber pads	Rubber pad
Standard equipment (supplied with the tool) SMLES135 model: supplied with Ø 6 mm		
 collet chuck and spanner to look the collet LES models: supplied with M14 threaded output shaft and spanner for fixing accessory 	Female threadØ mmCodeFor models5/8 W200663581200LENU	Female threadØ mmCodeFor models5/8 W120663581120LEN
LEN models: supplied with 5/8" W threaded output shaft, nut for disc locking, spanner to lock the nut, 6 mm hex. spanner, side auxiliary handle	Wheel guard	Sisal brush
 LEN17U model: supplied with 5/8" W threaded output shaft, tap for water feed, splash guard, 6 mm hex. spanner, side 		
auxiliary handle. S LES30SP model: supplied with female	Da montare su Code	Thread Ø mm Code For models
M8x1,25 threaded output shaft and hanging ring • Eco-friendly packaging	LES30SP 667141080	M 8 80 666001800 LES30SP
Use and maintenance manual		
		Fiber pad
Models available upon requestFor models designed according to the		Drive Ømm Code For models
customer's needs, please contact Fiam Technical Assistance Service.		Ø 16,5 mm 170 662031170 LEN

Other technical features

/	/	/	/ Supply hoses / recommended*
Models	Air inlet	Recommended hose bore	Rubber
SMLES 125, LES	1/4" gas F	Ø mm 9,5 x 15,9	693511022
LEN, LES30SP	1/2" gas F	Ø mm 12,7 x 19,8	693511024

* For features of hoses see page 15

Collets for straight grinders

Collets for 9SM03DT

Ø collet hole mm	Code
1	660311100
1,1	660311110
1,2	660311120
1,4	660311140
2	660311200
2,35	660311235
2,5	660311250
3,175	660311318

Collets for SMZ15D



Ø collet hole mm	Code
1	660421010
1,5	660421015
2	660421020
2,5-3/32"	660421025
3	660421030
3,5-1/8″	660421035
4	660421040
4,5	660421045
5-3/16"	660421050

Collets for SMS30... and SMLES135



Ø collet hole mm	Code
1	660431010
1,5	660431015
2	660431020
2,5-3/32"	660431025
3	660431030
3,5-1/8″	660431035
4	660431040
4,5	660431045
5-3/16"	660431050
5,5	660431055
6	660431060
6,5-1/4"	660431065
7	660431070
	•

Collet tightening capacities: 0,5 mm

Collets for SMT10D/CC



2,38 (3/32") 660312230 3 660312301 Collets for SMY50...



Ø collet hole mm	Code
1	660441010
1,5	660441015
2	660441020
2,5-3/32"	660441025
3	660441030
4-1/8″	660441040
5-3/16"	660441050
6	660441060
7-1/4"	660441070
8-5/16"	660441080
9	660441090
10	660441100

Collet tightening capacities:

• from 1 to 3 mm = 0,5 mm

• over 3 mm = 1 mm

Collets for 11SM10D

Ø collet hole mm	Code
3	660312302
2,38 (3/32")	660312320
3,17 (1/8")	660312321

Collet tightening capacities: 0,5 mm

FRL Group - Filter, pressure regulator, lubricator

The FRL group is recommended for filtering, regulating and lubricating the compressed air supply for air tools. This system eliminates solids and humidity while supplying a precise air flow and suitable lubrication. Where necessary, it is indicated for obtaining the required torque values by adjusting the pressure of the air supply.





Threaded attack	Flow rate	Complete assembly	Reduction compl. of gauge	Lubricator
	l/s	Code	Code	Code
1/4" gas	1,7 ÷ 16	697331020	697331025	697281020
3/8" gas	4,2 ÷ 20	697351020	697351025	697291020
1/2" gas	8 ÷ 43	697371020	697371025	697301020
3/4" gas	15 ÷ 73	-	697181110	-

Rubber supply hoses with couplings

Rubber supply hoses with coupling made with inner duct in synthetic rubber and high resistance reinforced textile chase.

They can be used with compressed air, water, cutting oil and antifreeze liquids. They are extremely flexible and versatile and above all safe and resistant in time.

To choose the most suitable supply hose, see pages 7, 9 and 13. Hoses with different lenghts are available upon request. Please contact **FiamTechnical Assistance Service**



Hose mm Ø internal x Ø external mm	Length mm	Male coupling	Female coupling	Code
4,8x9,4	3000	1/8″ gas M	1/4″ gas F	693511020
6,3x12,7	3000	1/4″ gas M	1/4" gas F	693511021
9,5x15,9	3000	1/4″ gas M	1/4" gas F	693511022
9,5x15,9	3000	3/8″ gas M	3/8" gas F	693511023
19x24	4000	1/2" gas M	1/2″ gas F	693511031

Quick coupling and nipples

To choose the most **suitable quick coupling**, refer to pages 7, 9 and 11.



To choose the most **suitable quick nipples** refer to pages 7, 9 and 11.





Female

Recommended hose bore	Air inlet threading	Male quick coupling Code	Female quick coupling Code
Ø 5 mm	1/8" gas	695411018	695431018
Ø 6 mm	1/4" gas	695411014	695431014
Ø 8 ÷ 10 mm	1/4" gas	695411114	695431114
Ø 13 mm	3/8" gas	695411138	695431138
Ø 16 mm	1/2" gas	695411212	695431212

Recommended hose bore	Air inlet threading	Male quick coupling	Female quick coupling
		Code	Code
Ø 5 mm	1/8" gas	695311018	695331018
Ø 6 mm	1/4" gas	695311014	695331014
Ø 8 ÷ 10 mm	1/4" gas	695311114	695331114
Ø 13 mm	3/8" gas	695311138	695331138
Ø 16 mm	1/2" gas	695311212	695331212

Flexible couplings

These light and compact couplings improve the operators' working conditions; they prevent twisting of supply hoses and reduce vibrations.

Model	Coupling F/M	Code
RS 25 FM	1/4"	695091015
RS 30 FM	3/8"	695091020




Exhaust air hose conveyors

Used to drive away the tool exhaust air from the operator and therefore making the workplace more ergonomical.

For models	Code	
SMZ15D	693751013	
SMS30, SMLES135, SMS100A, LES	693751002	4 B
SMY50, SMY115A, LEN	693751003	

Lubricating oil for air tools







Fiam Utensili Pneumatici Spa Viale Crispi 123 36100 Vicenza - Italy Tel. +39.0444.385000 Fax +39.0444.385002

Fiam France Succursale 73, cours Albert Thomas 69003 Lyon - France Tel. +33 (0)9 70 40 73 85 Fiam España Sucursal Travessera de Gràcia, 11, 5ª planta 08021 Barcelona, España Tel. +34.636808112

www.fiamgroup.com _____ info@fiamgroup.com __ Meet us on: (f) (in)

Lafty Management Usern Certificate System Certificate